



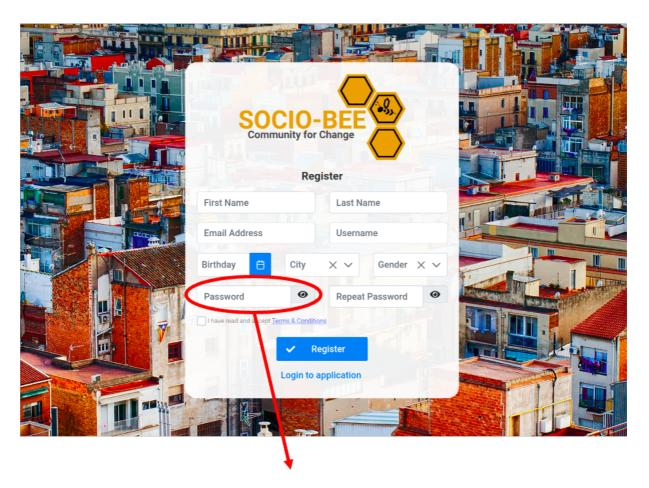
SOCIO BEE Web App manual

BK/QB





How to register in the ACADEME environment



Remember to create a safe password

- 1. Open the Web
- 2.Click on **Create an account**. You will see the register page.
- 3.Add your details and contact mail
- 4. Choose a secure password
- 5. Click on **Register**





How to login to the ACADEME environment



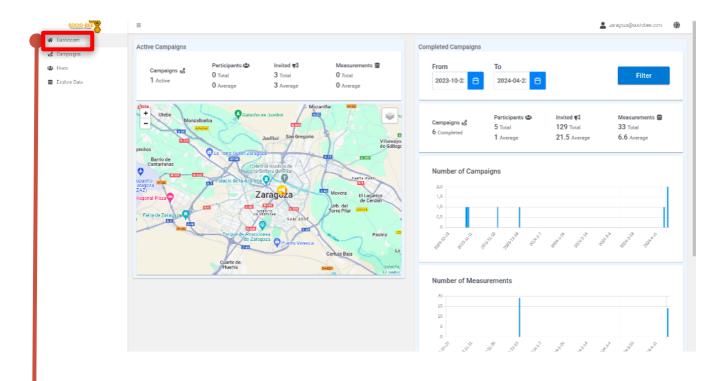
Now you are ready to create a Hive. You can login once you open the ACADEME again.







How to monitor a campaign



CLICK ON DASHBOARD

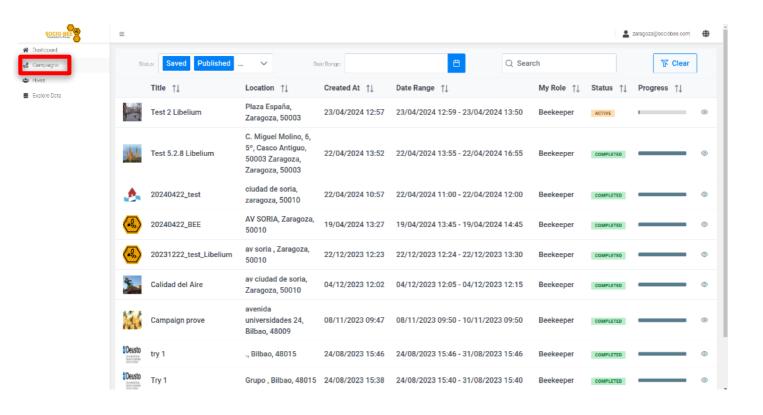
You can:

- Visualize in the map the active campaigns
- Filter the completed campaigns by date
- Visualize the main statics of historical campaigns





Available campaigns



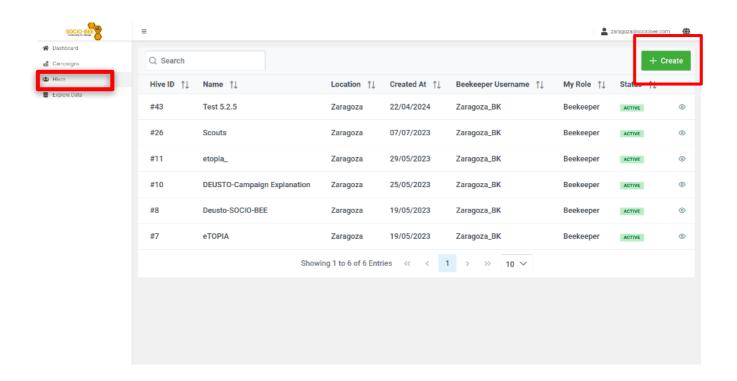
Here you will see all available campaigns.

It is recommended to end your session when you finish your work, which means logging out of the ACADEME.





How to create a Hive



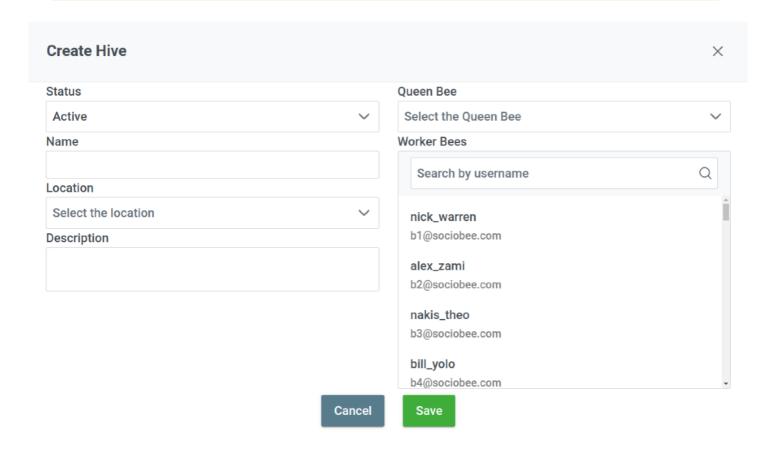
GO TO HIVES in the left menu

- 1. Check if the hive exists
- 2. If not, click create on the top right





How to define your Hive

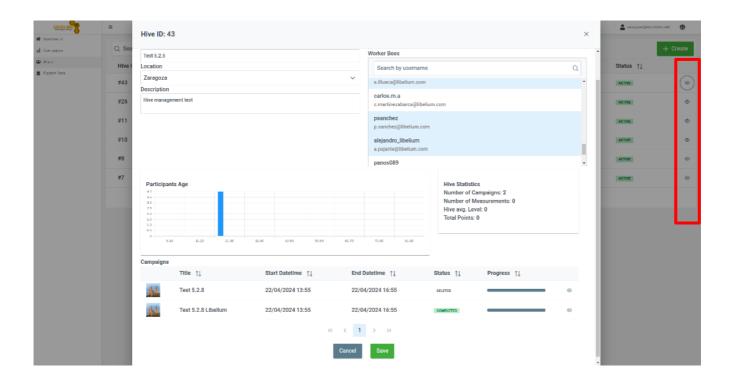


- 1. Fill in all Hive details
- 2. Click SAVE





How to change your Hive



You can view and edit the created Hives by clicking the view button.

